# Series

Project:	Туре:
Product Code:	Date:

V 040924



# 8" Round & 18" Linear Surface Mount Downlights

F4NC 4" New Construction Fire Rated Shallow Junction Box

- · 8" round area light for lighting smaller spaces including bathrooms, closets and kitchens
- 18" x 4" rectangular area light perfect for narrow applications such as corridors or kitchen islands
- Extends just 0.6" below the ceiling plane to minimize visual profile
- · Features multiple ratings to meet the demands of a wide range of situations

#### INSTALLATION

### **Ceiling Thickness**

SurfaceFrame: 0" up to 1 1/2"

SurfaceFrame (Emergency): 1/2" up to 1 1/4"

#### **Ceiling Material**

Drywall

#### **PHYSICAL**

#### Housing

4" Round Junction Box

## **Application**

**New Construction** 

#### Shape

8" Round & 18" x 4" Rectangle

#### **Finish**

White

#### **LIGHT OUTPUT & DISTRIBUTION**

#### Module

Downlight

### Lumens (Power)

1500 lm (17.0W)

## **Color Quality**

90+ CRI, <3-step SDCM

## **Color Temperature**





2700K 3000K



## **POWER & CONTROLS**

### **Input Voltage**

120V only (TRIAC/ELV), 120/277V (0-10V)

#### **Dimming**

TRIAC/ELV (5%), 0-10V (1%)

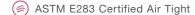
## **Emergency Lighting**

Optional Emergency LED Driver with integrated Test Switch for lighting up to 90 minutes in event of power failure

#### **RATINGS & CERTIFICATIONS**

#### Housing





Code compliant for use in fire-rated assemblies up to a maximum of 2-hours

STC/IIC Sound Rated

**RoHS Compliant** 

#### Module

( ) UL Listed for Wet Location

### Warranty

5 year limited warranty; 50,000 hours















# PRODUCT BUILDER - TRIAC/ELV, 0-10V

### HOUSING

F4NC

4" New Construction Fire Rated Shallow Junction Box

### 8" ROUND MODULE

PRODUC	T CODE	DII	MENSION	SH	APE	LUM	ENS	CR	I	CCI	-	DRIVER	
DRD5S	Module	8	8" Diameter	R	Round	15	1500 lm	9	90+ CRI	27	2700K	[Blank]	TRIAC/ELV
										30	3000K	0	0-10V
										35	3500K		

#### 18" LINEAR MODULE

PRODUC	T CODE	DIN	MENSION	SH	APE	LUM	ENS	CR	I	CCI		DRIVER	
DRD5S	Module	4	4" Width	L	Linear	15	1500 lm	9	90+ CRI	27	2700K	[Blank]	TRIAC/ELV
										30	3000K	0	0-10V
										35	3500K		

# PRODUCT BUILDER - EMERGENCY LIGHTING

## HOUSING

F4NC150EMS

4" New Construction Fire Rated Shallow Junction Box, 0-10V, 1500 lm, EM Driver, Remote Test Switch

## **8" ROUND MODULE**

PRODUC	T CODE	DIN	MENSION	SH	APE	LUM	IENS	CR	1	ССТ	-	DRIVER	
DRD5S	Module	8	8" Diameter	R	Round	15	1500 lm	9	90+ CRI	27	2700K	Α	Alternate
										30	3000K		
										35	3500K		

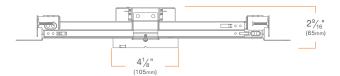
### 18" LINEAR MODULE

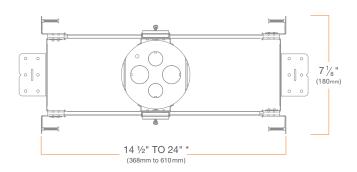
PRODUCT	T CODE	DII	MENSION	SH	APE	LUM	IENS	CR	I	CCT	ī	DRIVER	
DRD5S	Module	4	4" Width	L	Linear	15	1500 lm	9	90+ CRI	27	2700K	A	Alternate
										30	3000K		
										35	3500K		



## **HOUSING**







<sup>\*</sup>Can be field cut to minimum 7 1/2" (191mm)

# **SurfaceFrame**

4" New Construction Fire Rated Junction Box F4NC

#### SUMMARY

JUNCTION BOX: Equipped with (4) ½" trade size knockouts (two side, two top) to allow straight conduit runs. Approved for 6 (three in, three out) #12 AWG 70°C through wiring conductors.

**MOUNTING:** Pre-installed mounting brackets allow vertical adjustment of bar hangers up to 1"

**CEILING:** 0 to 1 ½"

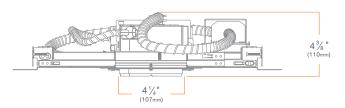
CUTOUT: 4 3/16" (106mm) round opening

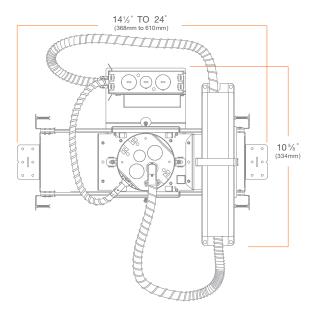
LISTINGS: Metallic outlet box certified UL514A, code compliant for use in appropriate fire-rated assemblies for up to 2-hours, STC/IIC Sound Rated, ASTM E283 certified Air Tight, IC (Insulation Contact) rated



## **EMERGENCY HOUSING**







\*Can be field cut to minimum 9" (229mm)

# **SurfaceFrame**

4" New Construction Fire Rated Junction Box with Emergency Lighting
F4NC

### **SUMMARY**

**JUNCTION BOX:** Equipped with (4) ½" trade size knockouts (two side, two top) to allow straight conduit runs. Approved for 6 (three in, three out) #12 AWG 70°C through wiring conductors.

**MOUNTING:** Pre-installed mounting brackets allow vertical adjustment of bar hangers up to 1"

**CEILING:** 1/2" up to 1 1/4"

CUTOUT: 4 3/16" (106mm) round opening

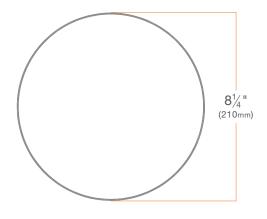
LISTINGS: Metallic outlet box certified UL514A, code compliant for use in appropriate fire-rated assemblies for up to 2-hours, STC/IIC Sound Rated, ASTM E283 certified Air Tight, IC (Insulation Contact) rated



## **MODULE**







# **DRD5S**

8" Round Surface Mount Module

DRD5S8R

### **SUMMARY**

**LED:** Optimized LED array

SHAPE: 8" round

MODULE LUMENS: 1500 lm (17W)

COLOR QUALITY: 90+ CRI, less than 3-step SDCM

CCT: 2700K, 3000K, 3500K INPUT VOLTAGE: 120/277V

\*\*DIMMING: Down to less than 5% for TRIAC/ELV at 120V,

1% for 0-10V at 120/277V

MAX INPUT CURRENT (120V): 0.15 amps

MAX INPUT CURRENT (277V): 0.06 amps

POWER FACTOR: Greater than 0.9

TOTAL HARMONIC DISTORTION: Less than 20%

AMBIENT OPERATING TEMPERATURE: -20°C to 40°C

**EMERGENCY LIGHTING:** Optional Emergency LED Driver for

lighting up to 90 minutes in event of power failure

PHOTOMETRIC TESTING: Tested in accordance to IESNA

LM-79-2008

TRIM: Edgeless die-cast aluminum

LISTINGS: ENERGY STAR® Qualified\*, California Title 24 2016-2022 JA8-E Compliant, UL Listed for Wet Location, UL Certified US·CA


LIFETIME: 50,000 hours at 70% lumen maintenance

<sup>\*</sup> Refer to ENERGY STAR Certified light fixtures database

<sup>\*\*</sup> Visit rb.gy/8xj3e to learn more



## **MODULE**







# **DRD5S**

18" Linear Surface Mount Module DRD5S4L

### SUMMARY

**LED:** Optimized LED array SHAPE: 18" x 4" rectangle

MODULE LUMENS: 1500 lm (17W)

COLOR QUALITY: 90+ CRI, less than 3-step SDCM

**CCT:** 2700K, 3000K, 3500K **INPUT VOLTAGE: 120/277V** 

**DIMMING:** Down to less than 5% for TRIAC/ELV

at 120V, 1% for 0-10V at 120/277V

MAX INPUT CURRENT (120V): 0.15 amps MAX INPUT CURRENT (277V): 0.06 amps

**POWER FACTOR:** Greater than 0.9

**TOTAL HARMONIC DISTORTION:** Less than 20%

**AMBIENT OPERATING TEMPERATURE: -20°C to 40°C** 

**EMERGENCY LIGHTING:** Optional Emergency LED Driver for lighting up to 90 minutes in event of power failure

PHOTOMETRIC TESTING: Tested in accordance to IESNA LM-79-2008

TRIM: Edgeless die-cast aluminum

LISTINGS: ENERGY STAR® Qualified\*, California Title 24 2016-2022 JA8-E Compliant, UL Listed for Wet Location,

UL Certified US-CA

LIFETIME: 50.000 hours at 70% lumen maintenance

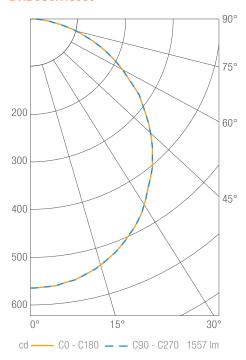
<sup>\*</sup> Refer to ENERGY STAR Certified light fixtures database



## **PHOTOMETRY**

# DRD5S 8" Round, 1500 lm, 90 CRI, 3000K

### DRD5S8R15930



#### Luminous Intensity

Larrinioac	, ,,,,,,,,,,,,,,,,,,,,,,,,,,,,,,,,,,,,,
Gamma	C 0°
0°	567
5°	564
10°	556
15°	542
20°	523
25°	499
30°	469
35⁰	433
40°	400
45°	360
50°	318
55°	279
60°	232
65°	189
70°	145
75°	100
80°	57
85°	25
90°	2

Values in candela

## Zonal Lumen Summary

Zone	Lumens	Luminaire %
0-30	436	28
0-40	708	46
0-60	1234	79
0-90	1557	100
0-180	1557	100

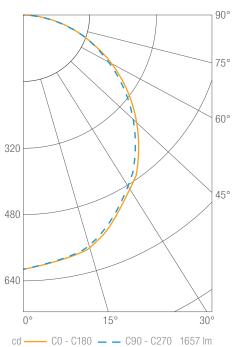
## Illuminance Chart

Distance from LED	Foot Candles	Diameter
3.0'	63	8.4'
6.0'	16	16.8'
9.0'	7	25.1'
12.0'	4	33.5'

Beam Angle: 110°

# DRD5S 18" Linear, 1500 lm, 90 CRI, 3000K

# DRD5S4L15930



## Luminous Intensity

Gamma	C 0°
0°	567
5°	564
10°	556
15°	542
20°	523
25°	499
30°	469
35°	433
40°	400
45°	360
50°	318
55°	279
60°	232
65°	189
70°	145
75°	100
80°	57
85°	25
90°	2

Values in candela

## Zonal Lumen Summary

Zone	Lumens	Luminaire %
0-30	465	28
0-40	755	46
0-60	1316	79
0-90	1657	100
0-180	1657	100

## Illuminance Chart

Distance from LED	Foot Candles	Dimension							
3.0'	68	8.2' x 8.4'							
6.0'	17	16.3' x 16.7'							
9.0'	8	24.5' x 25.1'							
12.0'	4	32.7' x 33.4'							

Beam Angle: 110°